# *OmniConverter*<sup>™</sup>

## POWER OVER ETHERNET

## **OmniConverter FPoE/SL, FPoE/S and FPoE+/S**

10/100 Media Converter with Power over Ethernet (PoE/PoE+)

The *OmniConverter* FPoE/SL, FPoE/S and FPoE+/S are multi-port media converters that convert 10/100BASE-T UTP to 100BASE-FX fiber and support Power-over-Ethernet (PoE and PoE+). Classified as Power Sourcing Equipment (PSE), they can provide power to one or two Powered Devices (PDs) using standard UTP cables that carry the Ethernet data. The *OmniConverter* functions as a PoE mini-switch, and supports a variety of port configurations, including single or dual UTP and SFP ports.

The *OmniConverter* media converters can power PDs such as VoIP phones, wireless access points, network cameras, building access and automation equipment. They are especially useful at powering PDs in hard-to-reach locations with limited access to AC power outlets (ceilings, closets, etc.). The cost of bringing electrical power to each device is eliminated by powering the equipment through the UTP cable.

*OmniConverter* media converters are available in two power levels. FPoE/SL and FPoE/S models support PoE (IEEE 802.3af) and provide up to 15.4W of power per UTP port. FPoE+/S models support PoE+ (IEEE 802.3at) and provide up to 25.5W per port for more demanding PDs such as video conferencing equipment, PTZ (pan-tilt-zoom) cameras and 802.11n wireless access points.

Models with two fiber ports support redundant fiber uplinks for critical applications that require protection and sub 50ms restoration in the event of a fiber failure. The second fiber port may also be used for daisy-chaining multiple media converters, or it may be used as another switch port.

Configurable features include link modes which can propagate link faults from fiber to copper and copper to fiber, and a PoE power reset function, in which a loss of fiber Rx link can disable the PSE power output for 2 seconds to allow the remote PD to re-initialize.

*OmniConverter* media converters support fixed-fiber connectors and Small Form Pluggable (SFP) transceivers, enabling easy adaptability to different fiber types, distances and wavelengths. The products support multimode, single-mode, single-mode single-fiber, in standard and CWDM wavelengths.

The compact standalone *OmniConverter* media converters can be tabletop mounted, wall mounted, or DIN-rail mounted using an optional DIN-rail mounting kit. They can also be mounted on a 1U 19" rack-mount shelf. The products are DC powered and available with an optional external 100 - 240VAC universal power adapter.



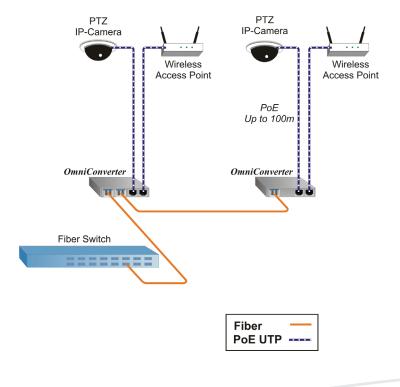
SFPs not included

#### **KEY FEATURES**

- Power over Ethernet injector/source
- 10/100 UTP to fiber media converter
- Supports IEEE 802.3af PoE and IEEE 802.3at PoE+ standards on one or two UTP copper ports
- Multiple port configurations:
  - 2 Port Device: 1 Fiber + 1 UTP
  - 3 Port Device: 2 Fiber + 1 UTP
  - 3 Port Device: 1 Fiber + 2 UTP
  - 4 Port Device: 2 Fiber + 2 UTP
- Supports 100BASE-FX fixed-fiber and 100BASE-FX SFP transceivers
- Redundant protected fiber link option (using dual SFP transceivers)
- Compatible with legacy pre-IEEE standard powered devices
- Configurable PoE power reset
- Available in AC and DC models
- Commercial (0 to 50°C), wide (-40 to 60°C) and extended<sup>1</sup> (-40 to 75°C) operating temperature ranges
- Lifetime Warranty and free 24/7 Technical Support



## **APPLICATIONS**

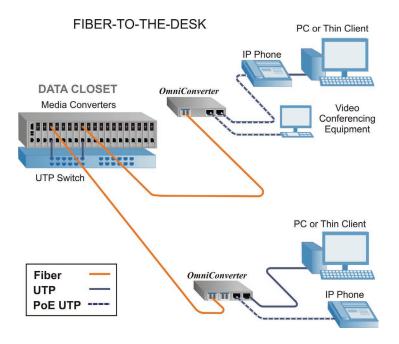


SECURITY AND WIRELESS

In this application example, IP security cameras and wireless access points (APs) are installed throughout a facility. The cameras and APs can be mounted in ceilings and other hard to reach locations, where AC power is not readily available.

*OmniConverter* media converters, installed near AC outlets, convert long runs of fiber to 10/100 Ethernet RJ45 interfaces. Unshielded twisted pair (UTP) copper cabling carries data and power (PoE) from the RJ45 ports of the media converters to the cameras and APs mounted in the ceilings.

For PoE+ devices, such as cameras with heaters/blowers or pan/tilt/zoom motors that require up to 25.5W of power, the *OmniConverter* FPoE+/S may be used.



In this application example, a fiber-to-the-desk network is deployed to leverage the security and distance benefits of fiber.

In the main data closet, a high-density chassis of media converters provides the fiber distribution from a 10/100 UTP Ethernet switch. Fiber optic cables run to each office, where they are terminated by *OmniConverter* media converters. The *OmniConverter* media converters provide data and power to desktop items such as IP phones and video conferencing equipment. They detect if the connected device is a PD, and disable PoE power to non-PoE desktop devices, such as PCs and laptops.



## **SPECIFICATIONS**

Model	FPoE/SL	FPoE/S	FPoE+/S							
Model Type	Standa	High Power PoE+								
	Fast Ethernet r	nedia converter	Fast Ethernet media converter							
Standard (PoE)	IEEE 8	IEEE 802.3at								
Max PoE Power (per UTP port)	15.	25.5W								
Reverse Polarity Support - Legacy PoE	Use 9143-6 Crossover Cable	matic								
Protocols (Ethernet)		Fiber: 100BASE-FX UTP Copper: 10/100BASE-T								
Furning size										
Frame size	Up to 2,000 byte frames	· · · · · · · · · · · · · · · · · · ·	) byte frames							
Copper Connectors		Ethernet: RJ-45								
		SFP Model: Any MSA standard S Dual Fiber Model: SC, ST	SFP							
Fiber Connectors										
		Single Fiber Model SC								
AC Power requirements	100 to 240VAC / 47 to 63Hz	100 to 240VAC / 50 to 60Hz	100 to 240VAC / 50 to 60Hz							
1xUTP models [typical]	170 mA@120VAC	180 mA@120VAC	230 mA@120VAC							
AC Power requirements	100 to 240VAC / 50 to 60Hz	100 to 240VAC / 50 to 60Hz	100 to 240VAC / 50 to 60Hz							
2xUTP models [typical]	320 mA@120VAC	350mA@120VAC	460mA@120VAC							
DC Power requirements	46-57VDC	46-57VDC	52-57VDC							
1xUTP products [typical]	390 mA	420 mA	540 mA							
DC Power requirements	46-57VDC	46-57VDC	52-57VDC							
2xUTP products [typical]	725 mA	1.2A								
Dimensions		W: 4.5" x D: 6.0" x H 1.0"								
Weight										
- without power supply:	1.1	lbs.	1.1 lbs.							
- with power supply:	1.6	lbs.	2.3 lbs.							
Grounding (-9 model with terminal block)	Non-isolated (2 pos. terminal block)	Isolated (3 pos.	. terminal block)							
Compliance		UL, CE, FCC Class A								
		Standard Operating: 0 to 50° C								
Tomoorefune	Wide Operating: -40 to 60° C									
Temperature	Extended Operating: -40 to 75° C									
	Storage -40 to 80° C									
Humidity	5 to 95% (non-condensing)									
Altitude	-100m to 4000m									
MTBF (Hours)										
- AC Model:	177,000 hrs.	183,000 hrs.	83,000 hrs.							
- DC Model:	430,000 hrs.	474,000 hrs.	474,000 hrs.							



93xx-x-a	bc					_								
	T T						<blank></blank>	Standard Op	perating Temp	erature Ran	ge Model 0 to 5	0°C		
							w	Wide Operat	ting Temperat	ture Range N	Nodel -40° to 60	°C		
									External Power Supply, 100-240VAC, with US Power Cord					
									External Power Supply, 100-240VAC, with no Power Cord					
							8	External Power Supply, 100-240 VAC (JET/PSE), with JPN Power Cord						
							9	No external Power Supply, direct DC input, with 2 pos. terminal block						
							1	One (1) UTF	Port					
							2	Two (2) UTP	Ports					
		Fiber Conne		nnector Type (qty)		Rx	Min. Tx	Max. Tx	Min. Rx	Max. Rx	Min	Link		
Туре	Distance	ST (1)	SC (1)	SFP (1 or 2)	τx λ [nm]	λ [nm]	Power [dBm]	Power [dBm]	Power [dBm]	Power [dBm]	Attenuation [dB]	Budget [dB]		
				FPoE/SL N	ledia Conv	/erter (IEE	E 802.3aF)							
MM	5km	9340-0	9342-0	-	1310	1310	-24	-14	-31	-14	-	7		
SM	30km	9341-1	9343-1	-	1310	1310	-15	-8	-31	-8	-	16		
SM	60km	9341-2	9343-2	-	1310	1310	-5	0	-31	-3	3	26		
SM	120km	-	9343-3	-	1550	1550	-5	0	-31	-3	3	26		
SM-SF	20km	-	9350-1+	-	1310	1550	-15	-5	-30	-3	-	15		
SM-SF	20km	-	9351-1+	-	1550	1310	-15	-5	-30	-3	-	15		
SM-SF	40km	-	9350-2+	-	1310	1550	-8	0	-30	-3	3	22		
SM-SF	40km	-	9351-2+	-	1550	1310	-8	0	-30	-3	3	22		
100BASE-FX SFP (1)	-	-	-	9359-0	-	-	-	-	-	-	-	-		
100BASE-FX SFP (2)	-	-	-	9359-1	-	-	-	-	-	-	-	-		
When using single-fiber (SI	=) modio con	ortor mode	le the Tx w	avelongth o	a one end k	as to mat	h the Ry w	avelength on t	the other					

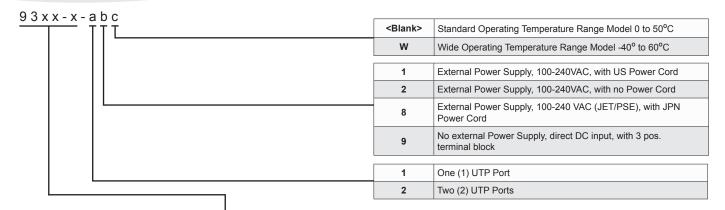
<sup>1</sup>Consult factory for availability of extended temperature models and other fiber options.

Order the appropriate SFPs separately. Visit the Omnitron Optical Transceivers web page.

For more information on the 19" rack-mount shelf see: <u>19" Rack Mount web page</u>



## ORDERING INFORMATION



Туре	Fiber Co		onnector Type (qty)		Тх	Rx	Min. Tx	Max. Tx	Min. Rx	Max. Rx	Min	Link
	Distance	ST (1)	SC (1)	SFP (1 or 2)	λ [nm]	λ [nm]	Power [dBm]	Power [dBm]	Power [dBm]	Power [dBm]	Attenuation [dB]	Budget [dB]
FPoE/S Media Converter IEEE (802.3af)												
MM	5km	9300-0	9302-0	-	1310	1310	-24	-14	-31	-14	-	7
SM	30km	9301-1	9303-1	-	1310	1310	-15	-8	-31	-8	-	16
SM	60km	9301-2	9303-2	-	1310	1310	-5	0	-31	-3	3	26
SM	120km	-	9303-3	-	1550	1550	-5	0	-31	-3	3	26
SM-SF	20km	-	9310-1+	-	1310	1550	-15	-5	-30	-3	-	15
SM-SF	20km	-	9311-1•	-	1550	1310	-15	-5	-30	-3	-	15
SM-SF	40km	-	9310-2+	-	1310	1550	-8	0	-30	-3	3	22
SM-SF	40km	-	9311-2+	-	1550	1310	-8	0	-30	-3	3	22
100BASE-FX SFP (1)	-	-	-	9319-0	-	-	-	-	-	-	-	-
100BASE-FX SFP (2)	-	-	-	9319-1	-	-	-	-	-	-	-	-

FPoE+/S Media Converter (IEEE 802.3at)												
MM	5km	9320-0	9322-0	-	1310	1310	-24	-14	-31	-14	-	7
SM	30km	9321-1	9323-1	-	1310	1310	-15	-8	-31	-8	-	16
SM	60km	9321-2	9323-2	-	1310	1310	-5	0	-31	-3	3	26
SM	120km	-	9323-3	-	1550	1550	-5	0	-31	-3	3	26
SM-SF	20km	-	9330-1+	-	1310	1550	-15	-5	-30	-3	-	15
SM-SF	20km	-	9331-1•	-	1550	1310	-15	-5	-30	-3	-	15
SM-SF	40km	-	9330-2+	-	1310	1550	-8	0	-30	-3	3	22
SM-SF	40km	-	9331-2+	-	1550	1310	-8	0	-30	-3	3	22
100BASE-FX SFP (1)	-	-	-	9339-0	-	-	-	-	-	-	-	-
100BASE-FX SFP (2)	-	-	-	9339-1	-	-	-	-	-	-	-	-
• When using single-fiber (SF) media converter models, the Tx wavelength on one end has to match the Rx wavelength on the other.												

Consult factory for availability of extended temperature models and other fiber options. Order the appropriate SFPs separately. <u>Visit the Omnitron Optical Transceivers web page</u>. For more information on the 19" rack-mount shelf see: <u>19" Rack Mount web page</u>

©2010 Omnitron Systems Technology, Inc. OmniConverter is a registered trademark of Omnitron Systems Technology, Inc. Trademarks are owned by their respective companies. Specifications subject to change without notice. All rights reserved. 091-19300-001F 12/10



800-675-8410 • 949-250-6510 • www.omnitron-systems.com • info@omnitron-systems.com • 140 Technology Dr., Irvine, CA 92618